PPI Data Visualization App

Bonnie Murphy Chief, Branch of Industry Pricing U.S. Producer Price Index 33rd Voorburg Group Meeting September 24-28, 2018

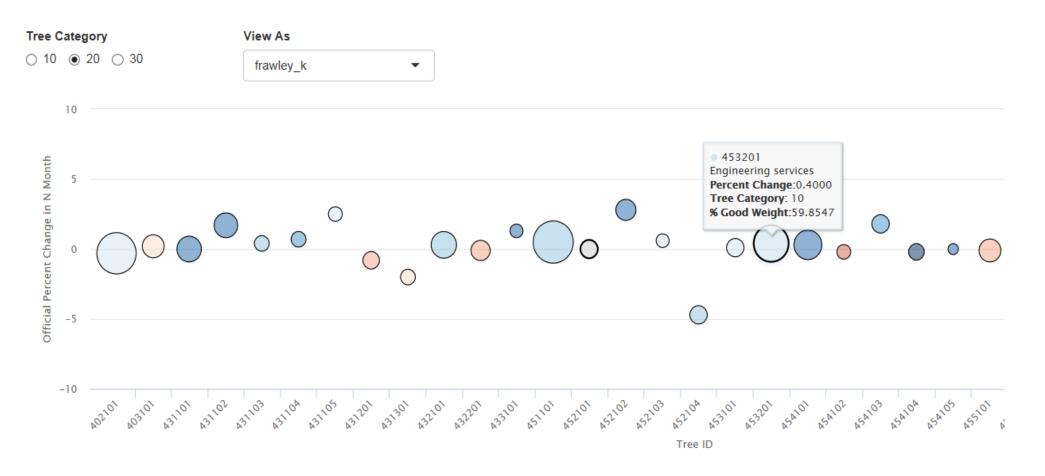


PPI Data Visualization App

- Web app built utilizing R/Shiny (open-sourced publically available software)
- Developed by analysts and users
- Supplemental app to official index review system
- Emphasizes graphical representations of data to highlight decision-making opportunities
- Allows users to improve index precision and aids in workflow prioritization prior to index release



High-level index review





3

Sub-aggregate level index review

Publication	Index Movement	Good Weight								
PPI Index Code			Publication Title	PS	Ы	RC	PS4	PI4	RC4	Publishing
523110523110 N23N1			Investment banking and securities dealing	Ρ	Ρ	Y	Р	Ρ	Y	✓Yes
5231105231102 G20N1			Dealer transactions	Ρ	Ρ	Y	Р	Ρ	Y	✓Yes
523110523110201 G20N1			Dealer transactions, equity securities	Ρ	Ρ	Y	Р	Р	Y	✓Yes
523110523110202 G20N1		Dealer tr	ansactions, debt securities and all other trading	Ρ	Ρ	Y	Р	Р	Y	✓Yes
52311052311020201 G20N1			Dealer transactions, Treasury securities	Ρ	Ρ	Y	Р	Р	Y	✓Yes
52311052311020202 G20N1			Dealer transactions, all other trading	Ρ	Ρ	Y	Р	Р	Y	✓Yes
5231105231103 G20N1			Investment banking services	Ρ	Ρ	Y	Р	Р	Y	✓Yes
52311052311030101 G20N1			Investment banking services, advisory services	Ρ	Ρ	Y	Р	Р	Y	✓Yes
52311052311030102 G20N1		Inve	estment banking services, underwriting services	Ρ	Ρ	Y	Р	Р	Y	✓Yes
5231105231104 G20N1			Other securities dealing services	Ρ	Ρ	Y	Р	Р	Y	✓Yes
523110523110P G20N1			Primary services	Ρ	Ρ	Y	Р	Р	Y	✓Yes
52:	3110523110S G20N1		Secondary services	Ρ	Ρ	Y	Р	Р	Y	✓Yes
523110523110SM1 G20N1			Other receipts	Ρ	Ρ	Y	Р	Р	Y	✓Yes
523110523110SS G20N1			Secondary services	Ρ	Ρ	Y	Р	Р	Y	✓Yes
523110523110M1 G20N1			Miscellaneous receipts	Ρ	Ρ	Y	Р	Ρ	Y	✓Yes
523110523110MM1 G20N1			Miscellaneous receipts	Ρ	Ρ	Y	Р	Р	Υ	✓Yes

4

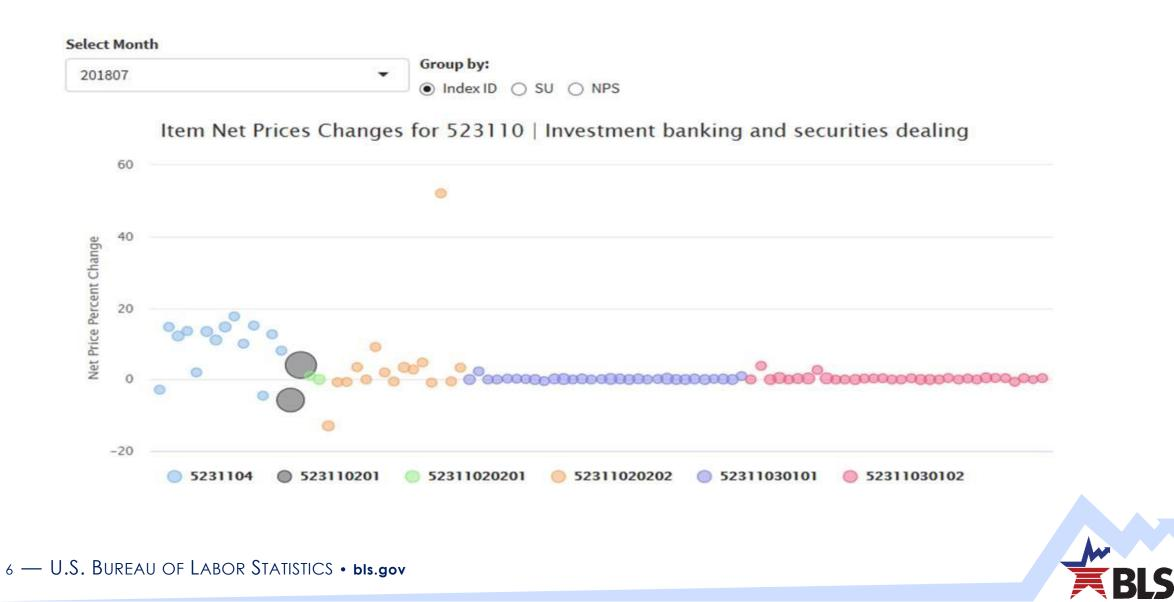
Sub-aggregate level index review cont.

Heaviest Weighted	Largest Increases	Larges	t Decreases
Item Code	LTR % Change	NPS	% of Tree Weight
523110C106A01	6.3991785	G	3.8303214
523110C236A01	5.9744744	G	2.1993632
523110C055A01	5.1416592	G	2.8828450
523110C055A03	3.7388840	G	1.5186037
523110C055A02	2.5643247	G	1.6105424
523110C055A04	0.9263643	G	3.8097451
523110C013A04	-0.1512958	w	3.5481556
523110C013A02	9.8795761	G	3.6826516
523110C023A03	1.8669517	G	2.2037844
523110C013A03	2.0480805	w	4.2603259
523110C023A01	6.1805948	G	2.4107504
523110C013A01	5.5093719	w	3.7449976
523110C058A04	4.7092601	w	2.4305893
523110C058A03	3.6240892	w	3.6203078
523110C058A02	10.6506657	w	4.4883364
523110C058A05	8.4501215	w	2.1633288
523110C058A06	8.9009459	w	0.6799576



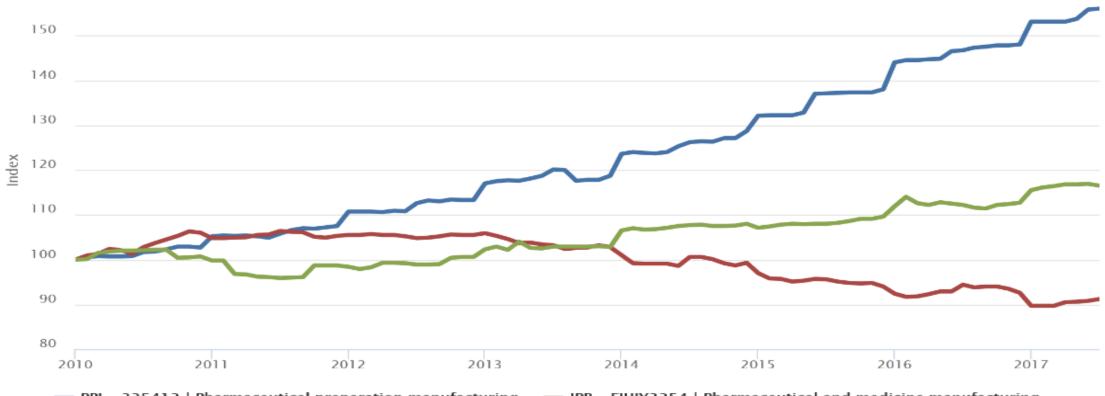
5

Item-level review



Timeline: External comparison

Comparison of PPI and IPP Pharmaceutical Indexes



PPI - 325412 | Pharmaceutical preparation manufacturing
IPP - EIUIY3254 | Pharmaceutical and medicine manufacturing
IPP - EIUIZ3254 | Pharmaceutical and medicine manufacturing



Timeline: Internal comparison



^{- 517311 |} Wired telecommunications carriers 517312 | Wireless telecommunications carriers

8



Demo





Development lifecycle

Developed using software lifecycle best practices

- Business modeling
- Code review and code documentation
- Testing- black/white box, SQL review, stress/load, security
- Requirements documentation
- Configuration management
- Help documentation
- Quick and defined iterations



Future steps

- Work with other Offices to incorporate the app or elements of the app into their review processes.
- Create an R package allowing users to structure their data to create similar outputs
 - Data users will be provided instructions on how to structure their data.
 - Data users will need to build an interface to house the visuals, if desired.



Contact Information

Bonnie Murphy Chief, Branch of Industry Pricing U.S. Producer Price Index murphy.bonnie@bls.gov

