

Istat's Dissemination policy



Istat dissemination policy within the Stat2015 strategy

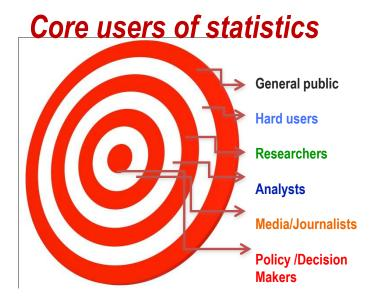
Key actions:

- •profiling users to offer customised services/products through dedicated channels and make the information produced more accessible and usable;
- •leveraging multimedia and digitalisation effectively by using a targeted multichannel strategy to offer products and services, especially through new digital dissemination channels;
- •monitoring the dissemination process through measurement systems of communication initiatives and actions, and the definition of tools and methods for research and analysis of communication impacts;
- •creating international networks and participating in the most advanced communities of the sector.



Tailoring Dissemination: knowing Targets

Very different from each other, one size does not fit all!





Monitoring tools

Monitoring the dissemination process through measurement systems and the definition of tools and methods for analize impacts on users

- ✓ Feedback system on the web site
- ✓ Web Analytics
- ✓ User Satisfaction Web Survey
- ✓ Web Contact Centre
- ✓ Press Room Web Chat
- ✓ Social network





USERS/TOOLS

USERS	TAILORED SERVICES
Hard Users	Tool for bulk downloads
Researcer	Microdata to improove research
Analysts	Stat-board
Institutions	Staistical Report with regional comparisons
Media e journalism	Press releases, video, infographics, data journalism training
Prosumers	Apps and reusable contents to embed and comment



Dissemination tools

- usable, responsive and accessible web-based integrated tools suitable for mobile devices, which can support interactive contents, compliant with web-design structured taxonomies and semantics, taking into account web analytics and user research on search engines;
- web and API services based on shared standards and open formats;
- data visualisation and info-graphic dissemination tools;
- **digital editing** consistent with content, format and production process innovation, to be released on e-stores;
- apps and widget for mobile phones;
- web services to access micro data to favour the availability of public-use files;
- multimedia to disseminate statistical information, such as videos on key information areas based on integrated statistical data;
- endorsing of official statistics open production as main supplier of re-usable data also through social platforms.



Open Istat

Open Data initiatives are transforming how governments and other public institutions interact and provide services to their users. They increase transparency and value to citizens, reduce inefficiencies and barriers to information, and provide public data that can stimulate innovative and economic opportunity.

Use and re-use of data open data, creative commons

Value to citizens tailored information delivery based on user context and needs

Partecipation importance of user feedback

Trasparency to improve public services and accountability

Suppling data in open formats for reuse is part of the dissemination strategy:

Open Data and Linked Open Data

+

Servizi for querying, browsing and integration of data to extract and produce information and knowledge.



Source for Data: Corporate Datawarehouse



The numerical information on the site comes from the interconnection with the database for:

- avoid asymmetries between the contents of the two systems;
- ensure data always updated to display information with dynamic graphs and charts;
- add mash-up products by the overlap of multiple sources.



Single Exit Point (SEP)

- ✓ Data on I.Stat are available through the Single Exit Point service
- ✓ SEP main features:
 - machine-to-machine, allowing an easy access to data in formats that makes it easy to reuse
 - Reduce the existing dissemination "stove pipes" to publish data one, and let the counterparty "pull" data and metadata as required. The aim is to minimize the number of repository and the number of formats (excel, csv, etc.) in which the data is currently disseminated
 - Improvements of quality and efficiency
- Provided data are always up to date and ready to be used



Microdata

Microdata files are collections of elementary data.

Referring to Istat's surveys, these files are released free of charge and and in compliance with the principle of statistical secrecy and protection of personal data:

<u>Public use mlcro.STAT files</u>, downloaded directly from the Istat website;
<u>Standard file</u>, issued upon request with a valid reason for research purposes;
<u>Files for research purposes</u>, issued to subjects belonging to universities or research bodies upon the presentation of a research project;
<u>Files for Sistan</u>, accessible only by the statistical offices of the National Statistical System.

Through the <u>Laboratory for Elementary Data Analysis</u> (ADELE), researchers and academics can access to microdata files of all Istat surveys. Moreover further special datasets (<u>linked microdata</u>) are available for access at the Laboratory. Also the access to the Laboratory is free of charge.



www.istat.it



Mission

Communicating statistics as a service of the citizen, useful for his life and his choices



www.istat.it

Contents and functionalities

press releases and web press office

methodologies and classifications

I.Stat and thematical systems

microdata

interactive services and multimedia

dynamic graphs and infographics

ebook and apps

scientific and institutional events

institutional information and info for respondents

digital library and web user support



On line press office





On Twitter in english:

- news from press releases
- answers to users
- immediate reaction in cases of misuse





Interactive contents

Charts and **maps** for statistical data visualization

Widgets and calculating tools such as that for monetary revaluations, to know the number of the resident population, the most common names in Italy

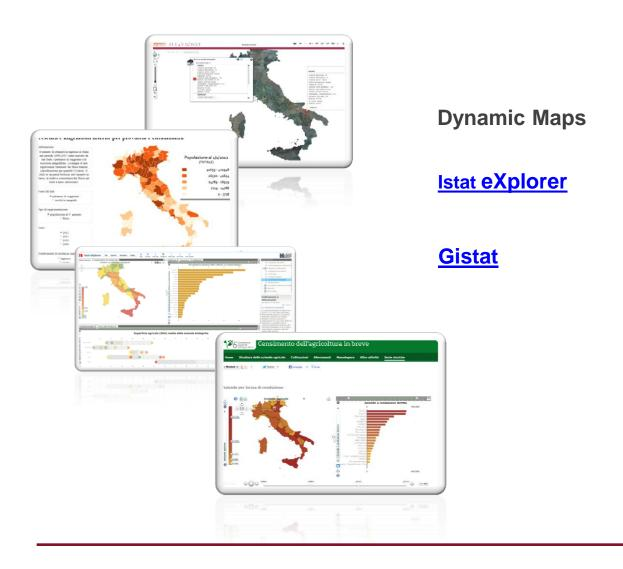
E**books** in epub format published by Istat

Mobile **apps** developed to access specific contents





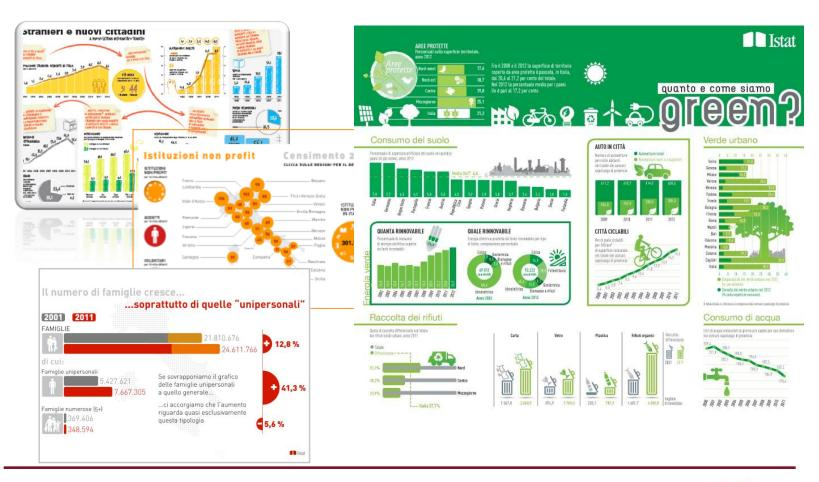
Data Visualisation





Infographics

Dynamic and static Images that communicates statistical information in an immediate and effective way





Istat on Social Platforms



Facebook. Presentation of the Annual Report; World Day of statistics; National Conference of Statistics; Censuses



YouTube. Since October 2010 the www.youtube.com/videoistat channel



Flickr. Photo shoots at <u>www.flickr.com/photos/galleria_istat</u> documenting the institutional events



SlideShare. Presentations and Documents organised for event data and tag available on www.slideshare.net/slideistat



Twitter. In real time statistical information dissemination to an audience more and more increasing



Istat Mobile communication

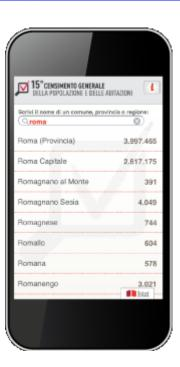
mobile.istat.it



App noi-italia



App censimento





Web User Support

- Support in search of statistical data
- Microdata sample collections (standard files)
- Census and cartographic data
- Historical data and bibliographies
- Customized data processing



