
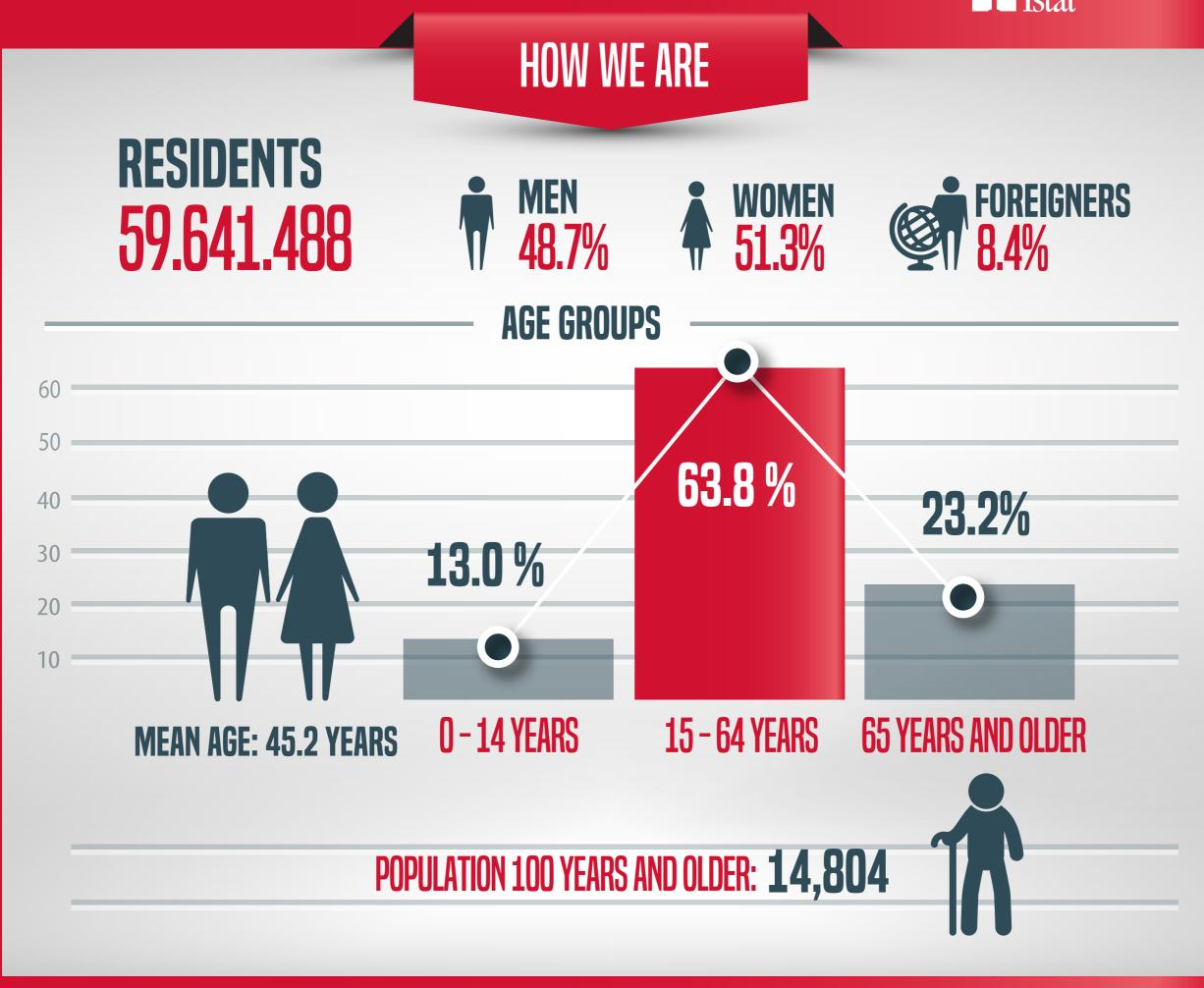
THE ITALIAN POPULATION

YEAR 2019

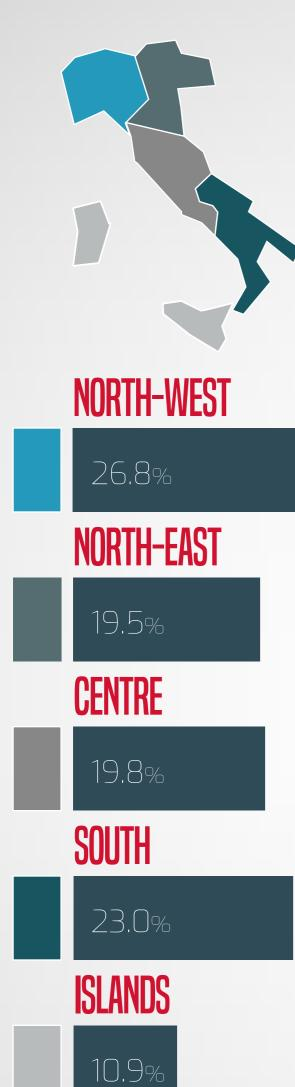




WHERE WE ARE

5 MACRO-REGIONS

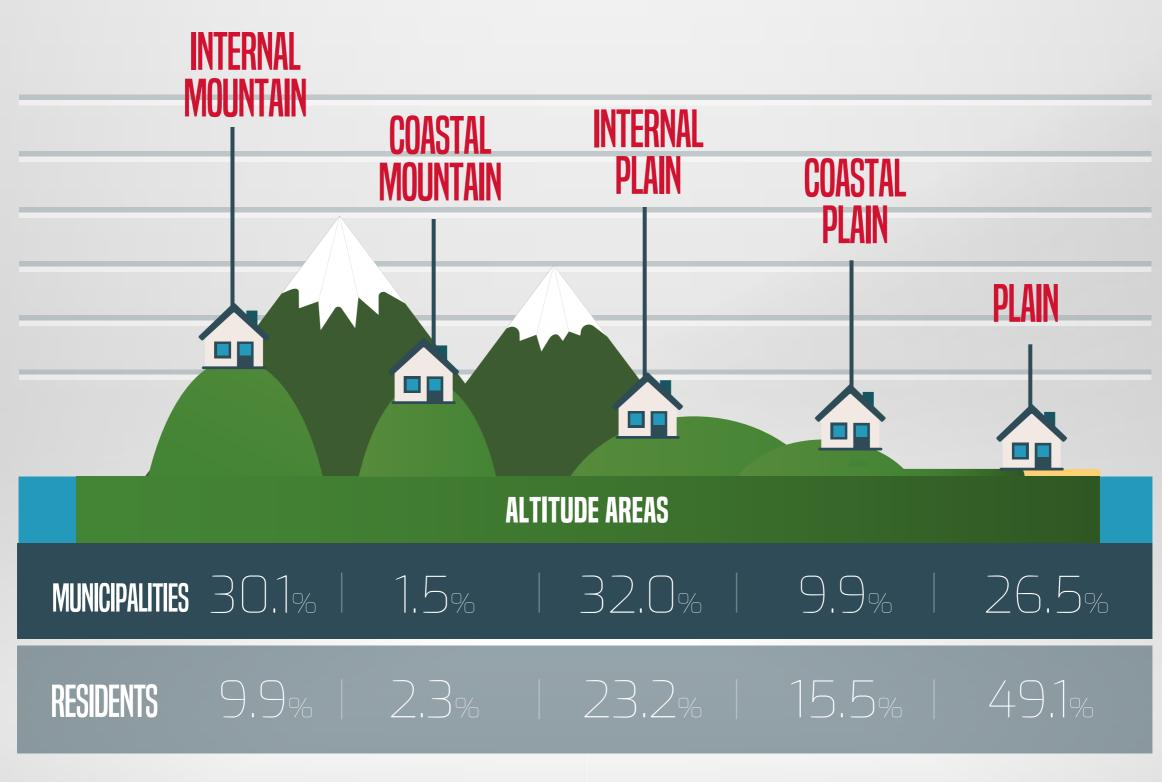
20 REGIONS



PIEMONTE	4,311,217
VALLE D'AOSTA Vallée d'Aoste	125,034
Lombardia	10,027,602
TRENTINO – ALTO ADIGE Südtirol	1,078,069
VENETO	4,879,133
FRIULI – VENEZIA GIULIA	1,206,216
LIGURIA	1,524,826
EMILIA – ROMAGNA	4,464,119
TOSCANA	3,692,555
UMBRIA	870,165

MARCHE	1,512,672
LAZIO	5,755,700
ABRUZZO	1,293,941
MOLISE	300,516
CAMPANIA	5,712,143
PUGLIA	3,953,305
BASILICATA	553,254
CALABRIA	1,894,110
SICILIA	4,875,290
SARDEGNA	1,611,621

7,914 MUNICIPALITIES



CURIOSITY ON MUNICIPALITIES



2.808.293 RESIDENTS





compared to 2011



TERRAVECCHIA (cs) -35.1% THE MOST SIGNIFICANT POPULATION DECREASE

compared to 2011

