Data Innovation in Official Statistics: the Leading Role of Open Data

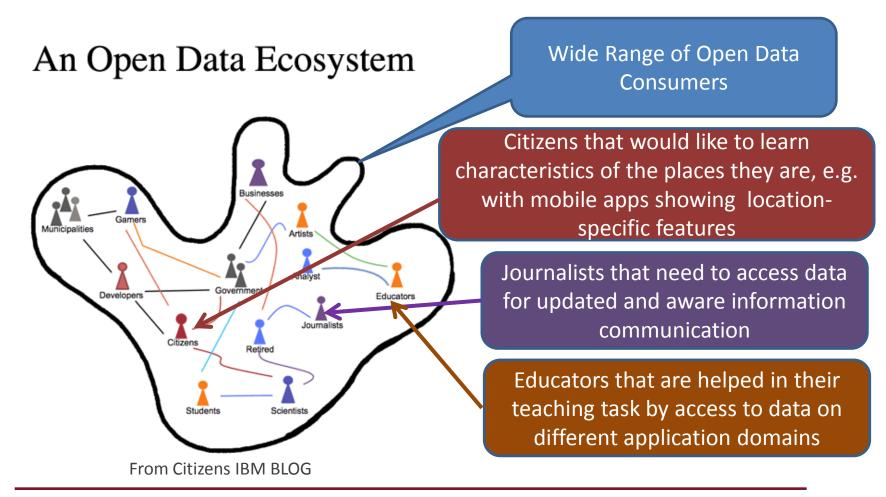
Giorgio Alleva
President
Italian National Institute of Statistics - Istat





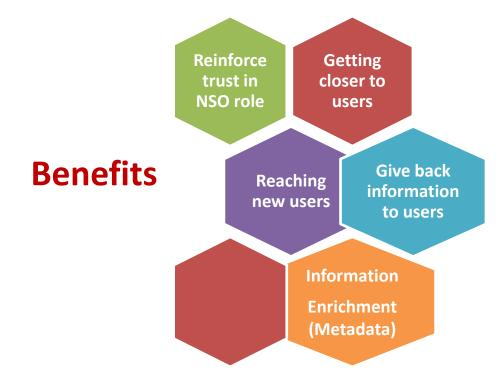
Open Data Ecosystem

 "Open data are adding a new dimension to big data analytics and giving rise to novel, data-driven innovations."
 (McKinsey Global Institute Report, Oct. 2013)



Official Statistics meets Open Data

- Official Statistics can more easily reach such wide range of users if conveyed through open data
- Recent technologies advances in the open data community enable new advanced dissemination channels for Official Statistics



Linked Open Data

Semantic Web Technological Standards

Knowledge Representation







Istat's Linked Open Data Portal - 1



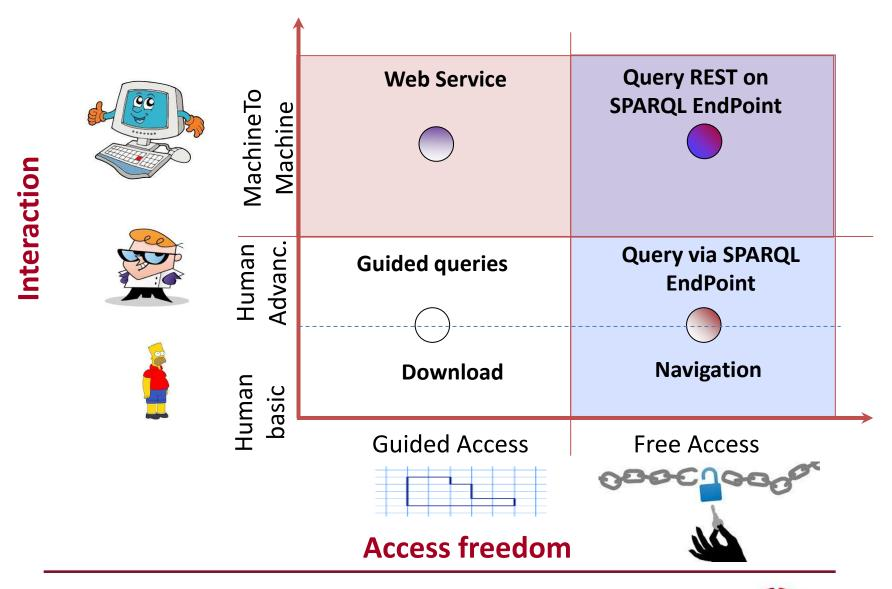
The Linked Open Data (LOD) portal allows to access and browse data in open format based on semantic web technologies and standards. The LOD portal can be queried directly from any application and responds to the need, expressed by the community of users, to have standardized and interoperable data.



Istat LOD Portal: http://datiopen.istat.it

English Version: http://datiopen.istat.it/index.php?language=eng

Istat's Linked Open Data Portal - 2



Use Case 1: Spatial Querying

LOD when accompanied by spatial information allow to access data using spatial queries

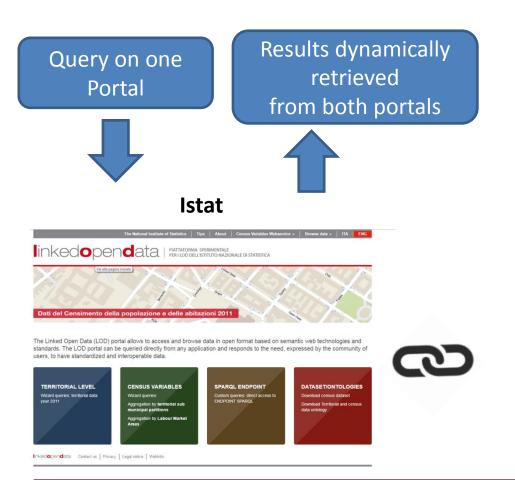
App that displays on a map some population indicators of the nearest census sections to specific GPS coordinates



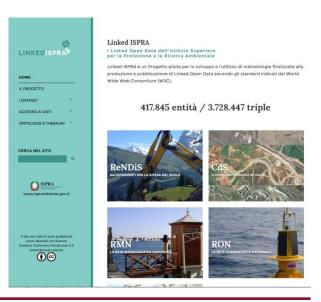
Use Case 2: Federated Querying - 1

With LOD, it is very easy to realize analyses with comparison of data coming from different sources (linked for example at territorial level)

Federated query on Istat and ISPRA, i.e. the query accesses Istat and ISPRA portals



ISPRA - The Italian National Institute for Environmental Protection and Research



Use Case 2: Federated Querying - 2

Example Query:

Municipality-level analysis of soil consumption and number of buildings by period of construction

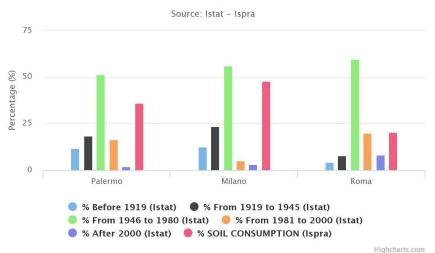
ISTAT data: Census Buildings



ISPRA data:

Data on soil consumption

Residential buildings by period of construction and Soil consumption



Dynamically generated!



Use Case 3: Istat as Open Data Provider in SPOD - 1



SPOD: Social Platform for Open Data RooteToPA H2020 Research and Innovation Project

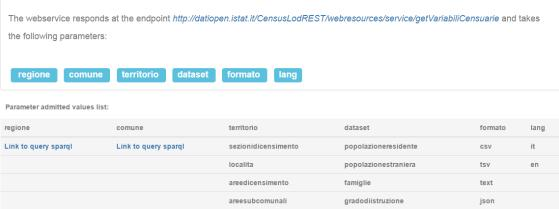
Census LOD Rest



Dynamic Integration of a social platform with Istat's data

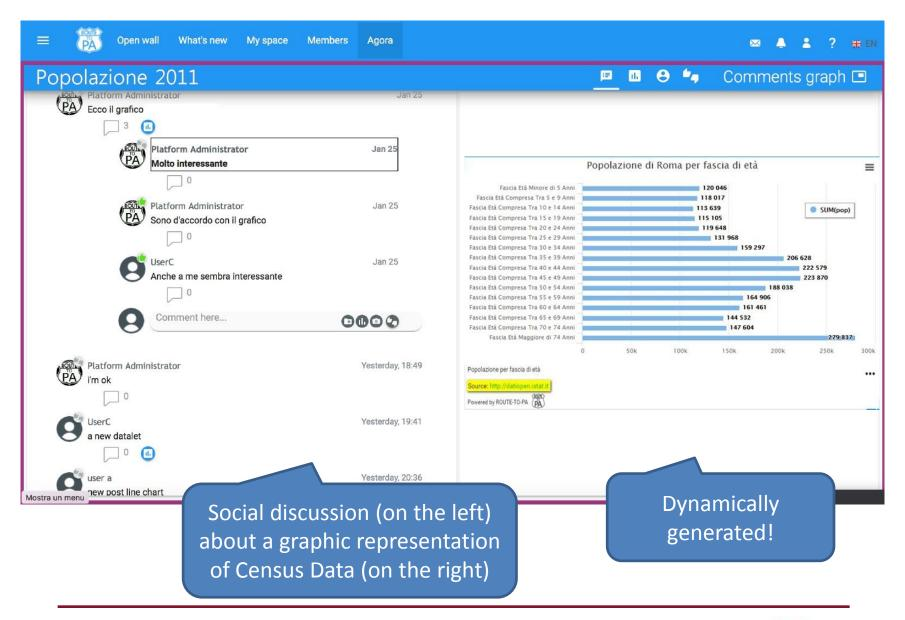
variables aggregated by territorial sub municipal partitions.

The webservice CensusLodREST allows access to triplestore Istat and get the dataset of the census



http://datiopen.istat.it/CensusLodREST/webresources/service/getVariabiliCensuarie?regione=Lazio&comune=Roma&territorio=areesubcomunali&dataset=popolazioneresidente&formato=json

Use Case 3: Istat as Open Data Provider in SPOD - 2



Conclusions

- A dissemination strategy based on open data does put the Official Statistics users at the center :
 - Reaching them through different channels
 - e.g. apps and social media
 - Making easier for them to retrieve data
 - e.g. federated query that make transparent the distribution of data on different portals
 - Providing reacher services to them
 - e.g. spatial querying and dynamical visualizations

Open data and in particular Linked Open
Data have a leading role in data innovation
for Official Statistics