

What impact does product specification have on a Fisher price index?

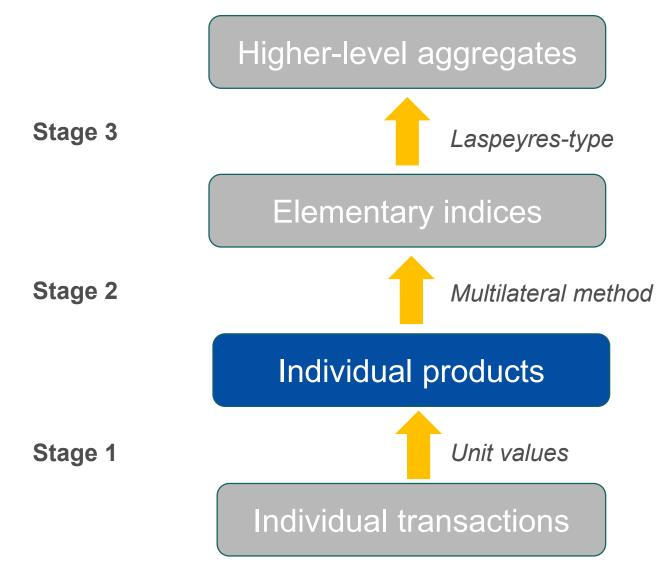
Claude Lamboray

Eurostat Unit C4

17th Meeting of the Ottawa Group on Price Indices

7-10 June 2022, Rome, Italy

A three-stage aggregation problem





Product specification matters

- Product specification could jeopardize any gains in bias reduction that we would expect from using scanner data (ECB, 2021).
 - If too tight: Matched-model bias
 - If too broad: Unit value bias
- Assignment bias vs. assortment bias (Von Auer, 2017), MARS method (Chessa, 2019).



What is the product to be priced?



Average price over several weeks (for a specific outlet and item code)

Average price over several weeks and outlets (for a specific item code) Average price over several weeks, outlets and item codes



Matching, grouping and imputation

	p_{t-1}	p_t	Price change
Item A	25	-	
Item B	-	58	
Item C	40	42	+5.0%
Item D	30	33	+10.0%
Item E	20	23	+15.0%
Geo. avg. price	28.8	31.7	(+9.9%)

Table 1: Matching

	p_{t-1}	p_t	Price change
Hom. prod. (Items A and B)	25	58	+132.0 %
Item C	40	42	+5.0%
Item D	30	33	+10.0%
Item E	20	23	+15.0%
Geo. avg. price	27.7	36.9	+32.5%

	p_{t-1}	p_t	Price change
Item A	25	58 (imp.)	+132.0 %
Item C	40	42	+5.0%
Item D	30	33	+10.0%
Item E	20	23	+15.0%
Geo. avg. price	27.7	36.9	(+32.5%)

	p_{t-1}	p_t	Price change
Item B	25 (imp.)	58	+132.0 %
Item C	40	42	+5.0%
Item D	30	33	+10.0%
Item E	20	23	+15.0%
Geo. avg. price	27.7	36.9	+32.5%

Table 3: Imputation



Matched, imputation and hybrid indices

• Matched Fisher index P_{MF}

Index calculated from matched items.

• Imputation Fisher index P_{IF}

Index calculated from matched, new and disappearing items.

For new and disappearing items, a price is imputed in the missing period.

- Hybrid Fisher index P_{HF}

Items are first grouped together.

Index calculated from the matched groups of items.



Imputation method

Price of a missing item	_	Average price of the group to which the item belongs
(in period t)	=	<i>(in period t)</i>

- The price of a missing item corresponds to the average price of items of 'similar quality' in the same period.
- No additional information is needed apart from the assignment of items into groups.
- Imputation can be modelled as a regression (dummy variable for each group).
 - \rightarrow Imputation Fisher = missing prices are estimated with this model
 - \rightarrow Hybrid Fisher = all prices are estimated with this model



What drives the difference between the matched, imputation and hybrid indices?

• We combine the results in

De Haan, 2001 (imputation Fisher) and in Diewert and Von der Lippe, 2010 (hybrid Fisher) in order to disentangle the impact of matched, new, and disappearing items.

		Matched	*	New	*	Disappearing
$\frac{P_{IF}^{01}}{P_{MF}^{01}}$	=	1	*	$\frac{\nu_{11}^{1}}{\nu_{11}^{0}}$	*	$\frac{\delta^1_{00}}{\delta^0_{00}}$
$\frac{P^{01}_{HF}}{P^{01}_{IF}}$	=	μ	*	$v_{11}^0 v_{10}^1$	*	$\frac{1}{\delta^1_{00}\delta^0_{01}}$
$\frac{P_{HF}^{01}}{P_{MF}^{01}}$	=	μ	*	$v_{11}^1 v_{10}^1$	*	$\frac{1}{\delta^0_{00}\delta^0_{01}}$



Matched-model bias

(Matched compared to imputation index)

$$b_{MM}^{01} = \ln\left(\frac{P_{MF}^{01}}{P_{IF}^{01}}\right) \approx \frac{P_{MF}^{01}}{P_{IF}^{01}} - 1$$

Unit value bias

(Hybrid compared to imputation index)

$$b_{UV}^{01} = \ln \left(\frac{P_{HF}^{01}}{P_{IF}^{01}} \right) \approx \frac{P_{HF}^{01}}{P_{IF}^{01}} - 1$$

• The difference between the <u>matched</u> and <u>hybrid</u> indices can be explained by these two biases:

$$\ln\left(\frac{P_{HF}^{01}}{P_{MF}^{01}}\right) = b_{UV}^{01} - b_{MM}^{01}$$



- Implications for product specification:
 - If b_{MM}^{01} is small and b_{UV}^{01} is large:
 - If b_{MM}^{01} is large and b_{UV}^{01} is small:

• If both b_{MM}^{01} and b_{UV}^{01} are large:

use the tight product specification (matched index)

use the broad product specification (hybrid index)

impute the missing prices (imputation index)



- From a bilateral to a **multilateral** index:
 - GEKS-matched (based on the matched Fisher index)
 - GEKS-*imputation* (based on the imputation Fisher index)
 - GEKS-*hybrid* (based on the hybrid Fisher index)
- All these GEKS indices are **transitive** and thereby solve the problem of 'chain drift' caused by the bouncing of prices and quantities.



- However, the GEKS indices are not necessarily exempted from the matched-model bias and unit value bias.
- The analysis in the bilateral case extends to the multilateral case:

$$\ln\left(\frac{P_{GEKS-Hybrid}^{0t}}{P_{GEKS-Matched}^{0t}}\right) = b_{GEKS-UV}^{0t} - b_{GEKS-MM}^{0t}$$
Average of bilateral unit value biases
Average of bilateral matched-model biases



- The matched-model and unit value biases cannot be directly transposed to other multilateral methods such as the Geary Khamis.
 - There is an hybrid and matched variant of Geary Khamis, but not an imputation variant.
- The Geary-Khamis can be seen as a quality-adjusted unit value index.
 - Depending on quality adjustment factors and observed/imputed prices, a quality adjusted unit value index may be closer to the matched Fisher index or to the imputation Fisher index.



Example 1

- Data set (Milk) included in the *PriceIndices* package
- 75 item codes sold in 5 outlets
- Prices in 2 out of the 5 outlets increased by 40%

Tight product specification:

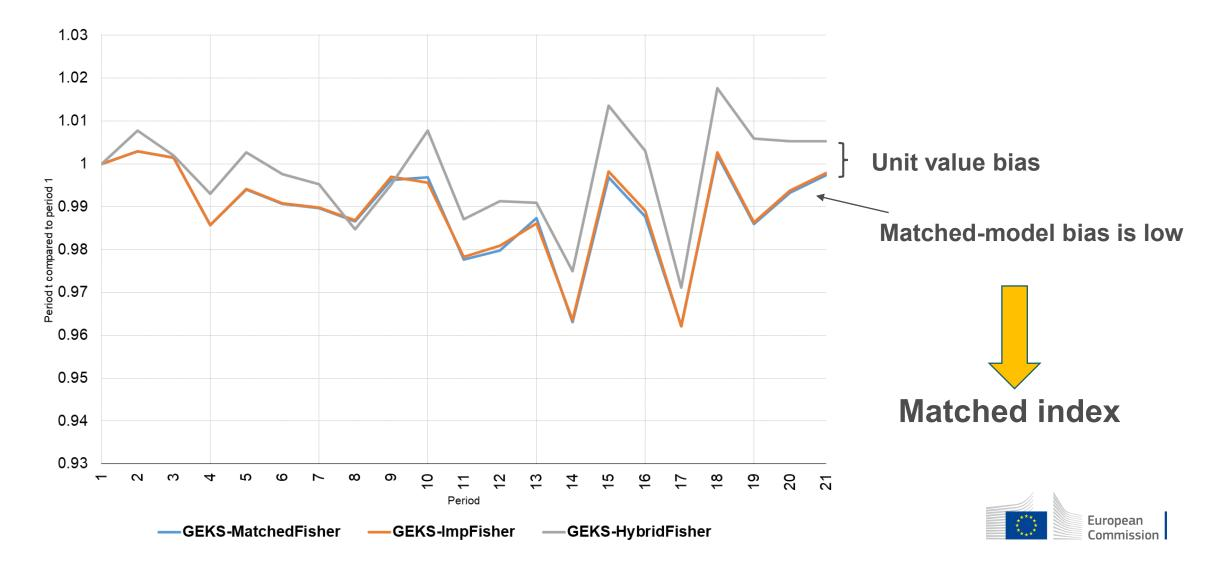
Broad product specification:

item (aggregation over outlets)

item*outlet



Example 1 (cont.)



Example 2

• Data set with 30 items (t-shirts) over 13 periods

Tight product specification:

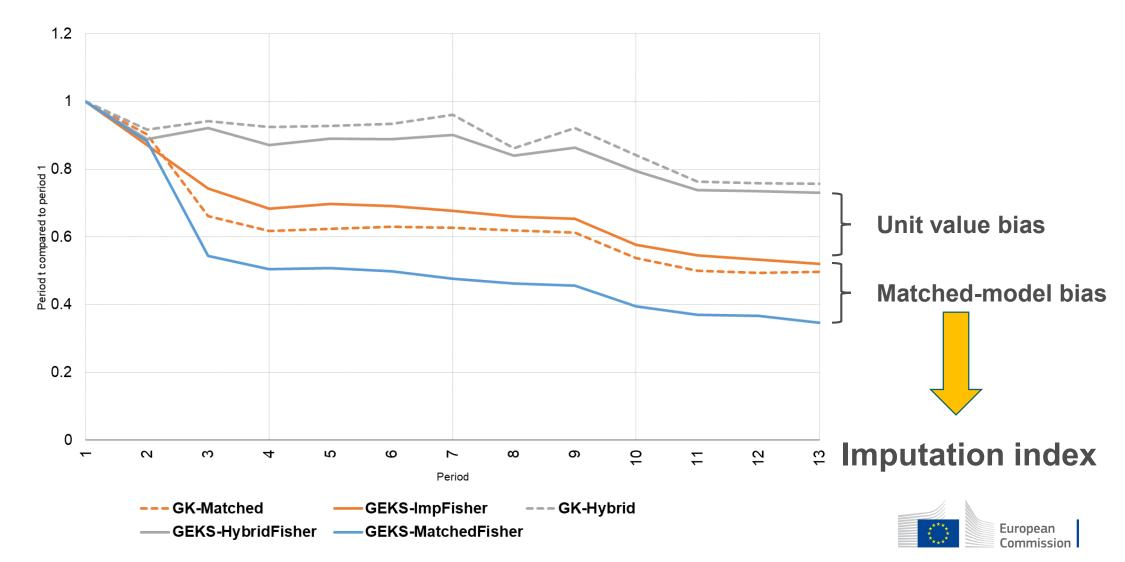
Broad product specification:

Item code

Grouping of items based on their attributes (fabric, sleeves, number of items)



Example 2 (cont.)



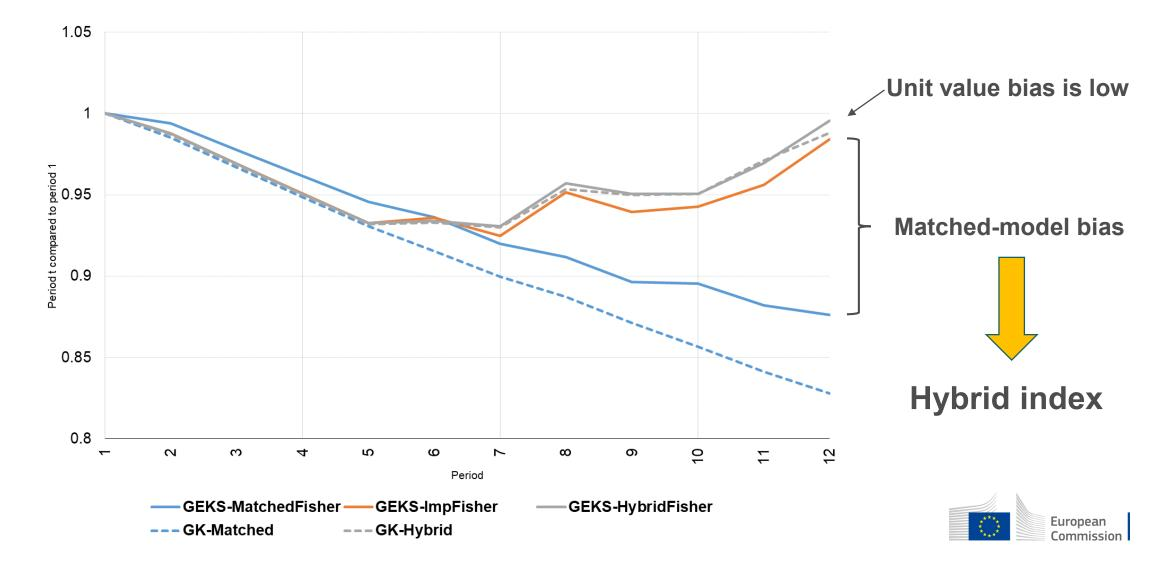
Example 3



Broad product specification: 3 products



Example 3 (cont.)



Conclusions

- Attempt to assess the impact of product specification through formalizing unit value bias and matched-model bias, but:
 - Bias measures depend on imputation method.
 - Unit value bias is only a proxy for measuring the degree of quality differences of products that are grouped together.
 - In practice, there can be many possible product specifications
 - The framework is not adapted to methods that are not responsive to imputed prices (e.g. Geary-Khamis).
 - Instead of calculating a unit value at the level of an individual product, a quality adjusted unit value may be a more accurate target.



Thank you

© European Union 2022

Unless otherwise noted the reuse of this presentation is authorised under the <u>CC BY 4.0</u> license. For any use or reproduction of elements that are not owned by the EU, permission may need to be sought directly from the respective right holders.

